
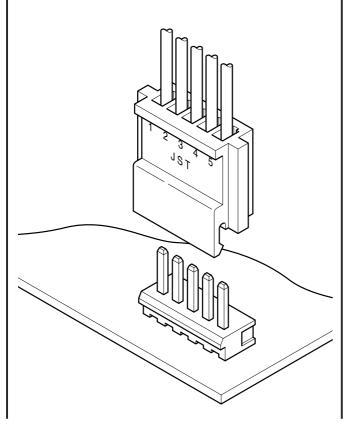


Disconnectable Crimp style connectors



This 2.5mm pitch connector is used to connect wires to printed circuit boards. The header is available in three configurations: top, side, and bottom entry. This allows the wires to be perpendicular or parallel to the printed circuit board in any direction.



Features -

• Superior folded beam construction

- (1) This sturdy construction withstands repeated stress, resists permanent deformation, and offers a very long service life.
- (2) High reliability is ensured whether the contact pressure is high or low.
- (3) This contact design has a large tolerance for variations in mating post thickness and resists deformation when pried.

Double-sided contact

- The receptacle contact has a protected entry which eliminates contact damage caused by mismating.
- (2) It provides high contact pressure, is free from abnormal stress, and maintains continuity at all times.
- (3) It has an extremely long service life due to its folded beam design.

• Wide, sturdy post

The post has a large cross-sectional area to resist prying during insertion into printed circuit boards and mating with connector housings.

· Molded-in header

The posts are molded into the insulator to provide stability when mounted on printed circuit boards. This also prevents flux from entering the connector during soldering.

Specifications ——

• Current rating: 3A AC, DC (AWG #22)

• Voltage rating: 250V AC, DC

• Temperature range: -25°C to +85°C

(including temperature rise in applying

electrical current)

• Contact resistance: Initial value/ 15m Ω max.

After environmental testing/ 20m Ω max.

• Insulation resistance: 500M Ω min.

• Withstanding voltage: 1,500V AC/minute

• Applicable wire: AWG #30 to #22

• Applicable PC board thickness: 1.6mm

- * Compliant with RoHS.
- * Refer to "General Instruction and Notice when using Terminals and Connectors" at the end of this catalog.
- * Contact JST for details.

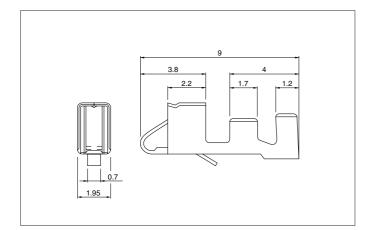
Standards -

Recognized E60389

⊕ Certified LR20812

△ J50168090

Contact -



Model No.	Applicable wire				
Model No.	mm²	AWG #	Insulation O.D. (mm)	reel	
SHF-001T-0.8BS	0.08 to 0.33	28 to 22	1.2 to 1.7	5.000	
SHF-002T-0.8BS	0.05 to 0.08	30 to 28	0.9 to 1.2	5,000	

Material and Finish

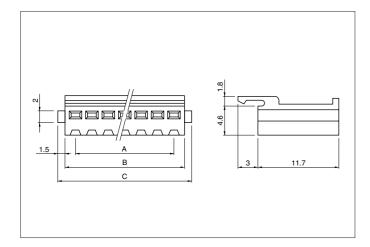
Phosphor bronze, tin-plated (reflow treatment)

RoHS compliance

Note:

- 1. Contact JST for gold-plated products.
- Also contact JST if you require shielded wires, thin wires or other special wires.
- 3. Contact JST for brass products.

Housing -



Cir-	Model No.	Dir	Q'ty /			
cuits	wouel No.	А	В	С	bag	
2	H 2P-SHF-AA	2.5	5.7	8.7	1,000	
3	H 3P-SHF-AA	5.0	8.2	11.2	1,000	
4	H 4P-SHF-AA	7.5	10.7	13.7	1,000	
5	H 5P-SHF-AA	10.0	13.2	16.2	1,000	
6	H 6P-SHF-AA	12.5	15.7	18.7	1,000	
7	H 7P-SHF-AA	15.0	18.2	21.2	500	
8	H 8P-SHF-AA	17.5	20.7	23.7	500	
9	H 9P-SHF-AA	20.0	23.2	26.2	500	
10	H10P-SHF-AA	22.5	25.7	28.7	500	
11	H11P-SHF-AA	25.0	28.2	31.2	500	
12	H12P-SHF-AA	27.5	30.7	33.7	500	
13	H13P-SHF-AA	30.0	33.2	36.2	500	
14	H14P-SHF-AA	32.5	35.7	38.7	500	
15	H15P-SHF-AA	35.0	38.2	41.2	200	
16	H16P-SHF-AA	37.5	40.7	43.7	200	
18	H18P-SHF-AA	42.5	45.7	48.7	200	
20	H20P-SHF-AA	47.5	50.7	53.7	200	
21	H21P-SHF-AA	50.0	53.2	56.2	200	
22	H22P-SHF-AA	52.5	55.7	58.7	200	
24	H24P-SHF-AA	57.5	60.7	63.7	200	
25	H25P-SHF-AA	60.0	63.2	66.2	200	

Material
PA 6, UL94V-0, natural (white)

RoHS compliance

<For reference> As the color identification, the following alphabet shall be put in the underlined part. For availability, delivery and minimum order quantity, contact JST.

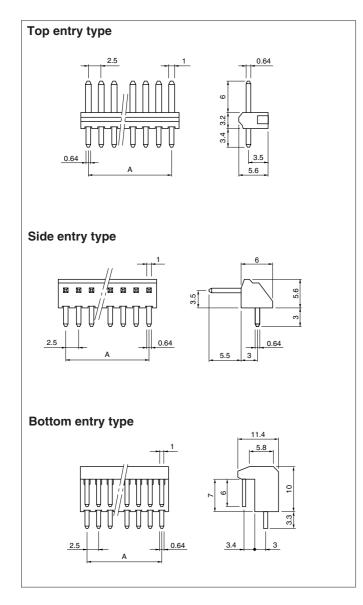
ex. H2P-SHF-AA-oo

(blank)...natural (white)

K...black R...red TR...tomato red E...blue M...green

O...orange N...brown

Header -



	Model No.			n.	Q'ty / box		
Cir- cuits	Top entry type	Side entry type	Bottom entry type	Dimen- sions A (mm)	Top entry type	Side entry type	Bottom entry type
2	B 2P-SHF-1AA	BS 2P-SHF-1AA	BE 2P-SHF-1AA	2.5	1,000	1,000	250
3	B 3P-SHF-1AA	BS 3P-SHF-1AA	BE 3P-SHF-1AA	5.0	1,000	1,000	250
4	B 4P-SHF-1AA	BS 4P-SHF-1AA	BE 4P-SHF-1AA	7.5	1,000	500	250
5	B 5P-SHF-1AA	BS 5P-SHF-1AA	BE 5P-SHF-1AA	10.0	1,000	500	250
6	B 6P-SHF-1AA	BS 6P-SHF-1AA	BE 6P-SHF-1AA	12.5	500	500	150
7	B 7P-SHF-1AA	BS 7P-SHF-1AA	BE 7P-SHF-1AA	15.0	500	500	150
8	B 8P-SHF-1AA	BS 8P-SHF-1AA	BE 8P-SHF-1AA	17.5	500	500	150
9	B 9P-SHF-1AA	BS 9P-SHF-1AA	BE 9P-SHF-1AA	20.0	500	500	150
10	B10P-SHF-1AA	BS10P-SHF-1AA	BE10P-SHF-1AA	22.5	250	250	100
11	B11P-SHF-1AA	BS11P-SHF-1AA	BE11P-SHF-1AA	25.0	250	250	100
12	B12P-SHF-1AA	BS12P-SHF-1AA	BE12P-SHF-1AA	27.5	250	200	100
13	B13P-SHF-1AA	BS13P-SHF-1AA	BE13P-SHF-1AA	30.0	250	200	100
14	B14P-SHF-1AA	BS14P-SHF-1AA	BE14P-SHF-1AA	32.5	250	200	50
15	B15P-SHF-1AA	BS15P-SHF-1AA	BE15P-SHF-1AA	35.0	250	200	50
16	B16P-SHF-1AA	BS16P-SHF-1AA	-	37.5	250	200	_
17	B17P-SHF-1AA	-	-	40.0	200	-	-
18	B18P-SHF-1AA	BS18P-SHF-1AA	_	42.5	200	200	_
19	B19P-SHF-1AA	_	-	45.0	250	-	_
20	B20P-SHF-1AA	BS20P-SHF-1AA	-	47.5	250	200	-
21	B21P-SHF-1AA	BS21P-SHF-1AA	-	50.0	250	200	-
22	B22P-SHF-1AA	BS22P-SHF-1AA	-	52.5	250	200	_
23	B23P-SHF-1AA	-	-	55.0	250	_	_
24	B24P-SHF-1AA	BS24P-SHF-1AA	-	57.5	250	200	_
25	B25P-SHF-1AA	BS25P-SHF-1AA	-	60.0	250	200	_

Material and Finish

Post: Brass, copper-undercoated, tin-plated (reflow treatment)
Wafer: PA 66, UL94V-0, natural (white) for the top and side entry types
PA 6, UL94V-0, natural (white) for the bottom entry type

RoHS compliance This product displays (LF)(SN) on a label.

<For reference> As the color identification,

the following alphabet shall be put in the underlined part.

For availability, delivery and minimum order quantity, contact JST.

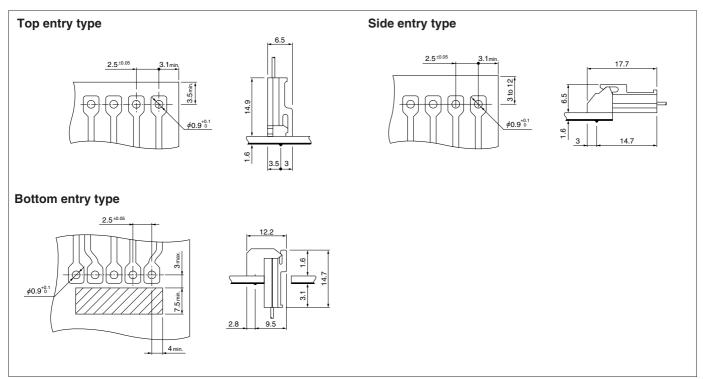
ex. B2P-SHF-1AA-<u>oo</u>

(blank)...natural (white)

BK...black R...red TR...tomato red E...blue M...green

O...orange N...brown

PC board layout (viewed from soldering side) and Assembly layout -



Note:

- 1. Tolerances are non-cumulative: ±0.05mm for all centers.
- 2. Hole dimensions differ according to the kind of PC board and piercing method. The dimensions above should serve as a guideline. Contact JST for details.

Crimping machine, Applicator-

Contact	Crimping machine	Crimp applicator	Dies	Crimp applicator with dies
SHF-001T-0.8BS	AP-K2N	MKS-L	MK/SHF-001-08S	APLMK SHF001-08S
		*MKS-SC	SC/SHF-001-08S	APLSC SHF001-08S
SHF-002T-0.8BS	AP-K2N	MKS-L	MK/SHF-002-08S	APLMK SHF002-08S
		*MKS-SC	SC/SHF-002-08S	APLSC SHF002-08S

Note: *Strip-crimp applicator